
LAVA OUNTING #173 STRUCTION

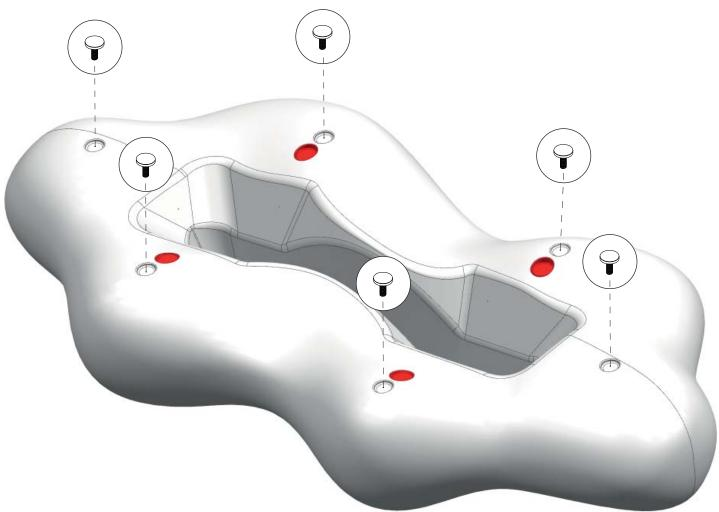


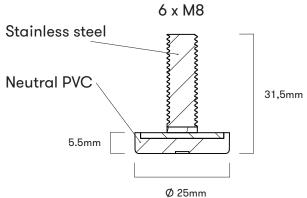
out-sider a/s Kigkurren 8A, Islands Brygge DK-2300 Copenhagen S info@out-sider.dk +45 2261 7420 www.out-sider.dk

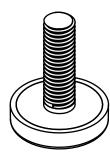
outsider

#173 LAVA - MOUNTING 27.03 2015

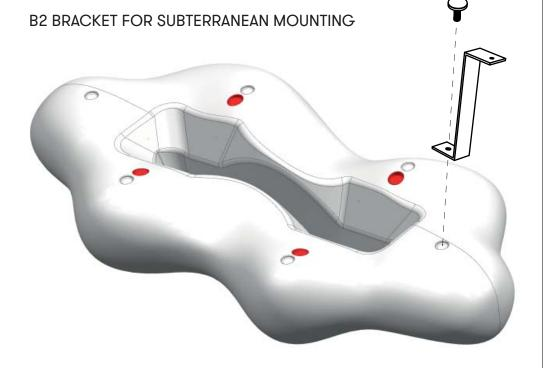
FEET FOR HEIGHT ADJUSTMENT (6 feet (M8) are supplied)



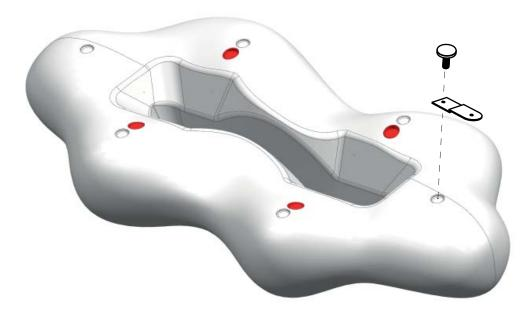




#173 LAVA - MOUNTING 27.03 2015

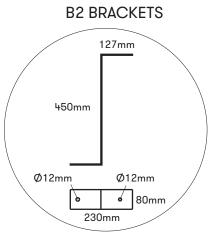


B3 BRACKET FOR SURFACE MOUNTING



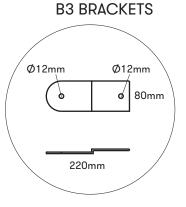
Each bracket is mounted to the bottom of Lava with supplied M8 bolts/feet.

Estimate the required number of brackets (1-2) according to local conditions.



Each bracket is mounted to the bottom of Lava with supplied M8 bolts/feet.

Estimate the required number of brackets (1-2) according to local conditions.



#173 LAVA - MOUNTING 27.03 2015

CLEANING INSTRUCTION

The material polyethylene withstands almost all detergents.

Polyethylene requires no maintenance.

The dyed polyethylene preserves the colour - minimal fading by the sun is to be expected.

Pressure washers can be used with advantage to clean the product. This service is often offered by companies that remove graffiti.

After cleaning, use vinyl polish (same as used for car interior) to make the product shine.

SLIP RESISTANT SURFACES

The products have a textured/granulated surface due to abrasive blasting of the mold.

This process increases the friction, resulting in a less slippery surface.